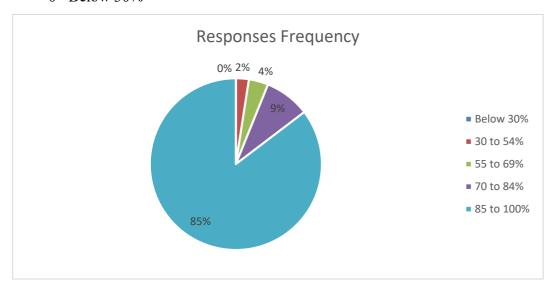
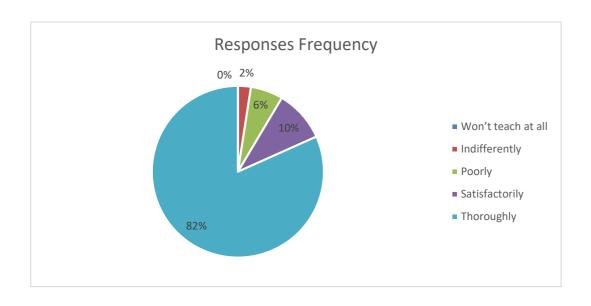
National Assessment and Accreditation Council (NAAC) Student Satisfaction Survey Under Criterion II: Teaching – Learning and Evaluation

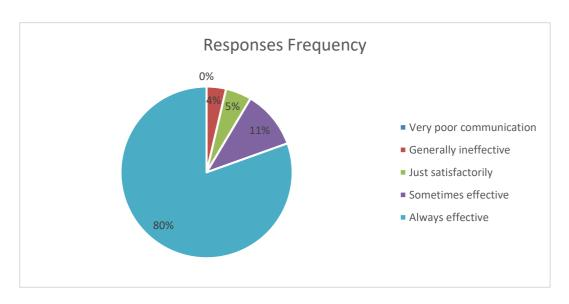
- 1. How much of the syllabus was covered in the class?
 - 4 85 to 100%
 - 3 70 to 84%
 - 2 55 to 69%
 - 1-30 to 54%
 - 0 -Below 30%



- 2. How well did the teachers prepare for the classes?
 - 4 Thoroughly
 - 3 Satisfactorily
 - 2 Poorly
 - 1 Indifferently
 - 0 Won't teach at all

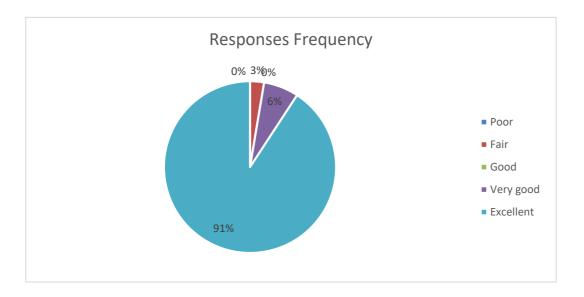


- 3. How well were the teachers able to communicate?
 - 4 Always effective
 - 3 Sometimes effective
 - 2 Just satisfactorily
 - 1– Generally ineffective
 - 0– Very poor communication

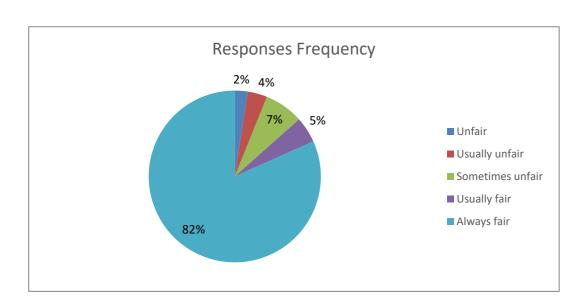


- 4. The teacher's approach to teaching can best be described as
 - 4– Excellent
 - 3 Very good
 - 2-Good

- 1 Fair
- 0–Poor

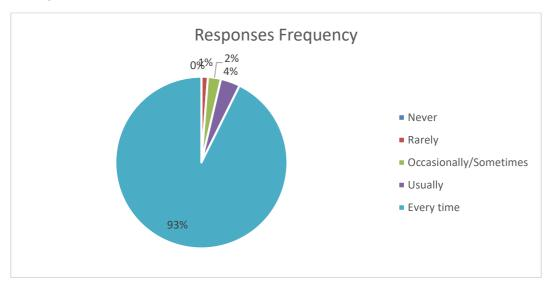


- 5. Fairness of the internal evaluation process by the teachers.
 - 4 Always fair
 - 3 Usually fair
 - 2 Sometimes unfair
 - 1 Usually unfair
 - 0- Unfair

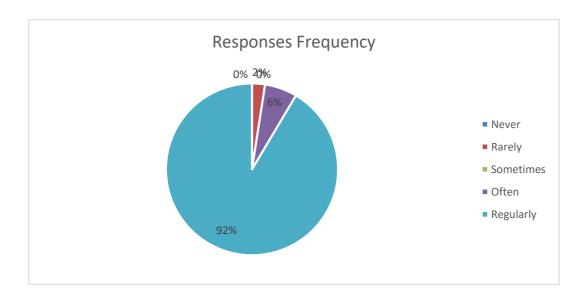


- 6. Was your performance in assignments discussed with you?
 - 4 Every time
 - 3-Usually

- 2 Occasionally/Sometimes
- 1 Rarely
- 0-Never

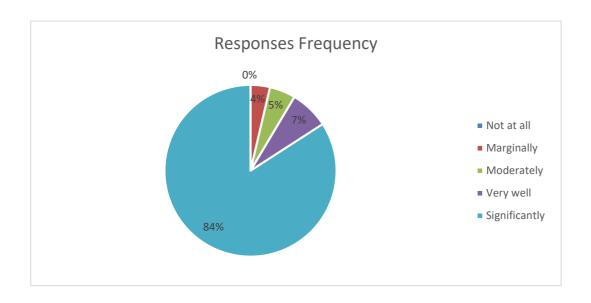


- 7. The institute takes active interest in promoting internship, student exchange, field visit opportunities for students.
 - 4-Regularly
 - 3 Often
 - 2 Sometimes
 - 1 Rarely
 - 0– Never

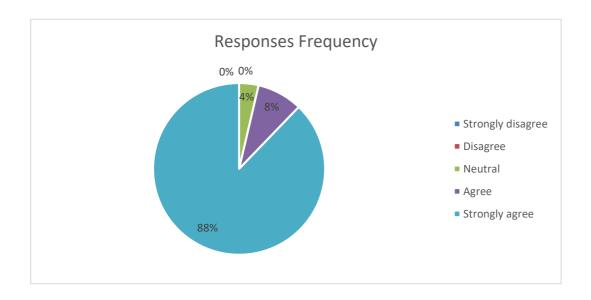


8. The teaching and mentoring process in your institution facilitates you in cognitive, social and emotional growth.

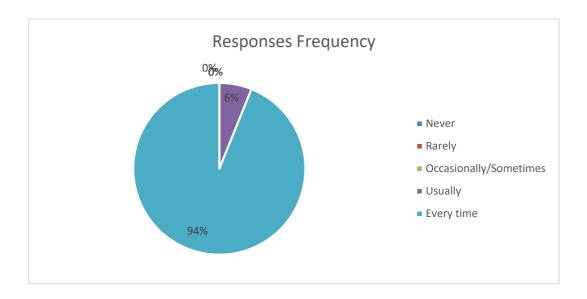
- 4 Significantly
- 3 Very well
- 2 Moderately
- 1 Marginally
- 0– Not at all



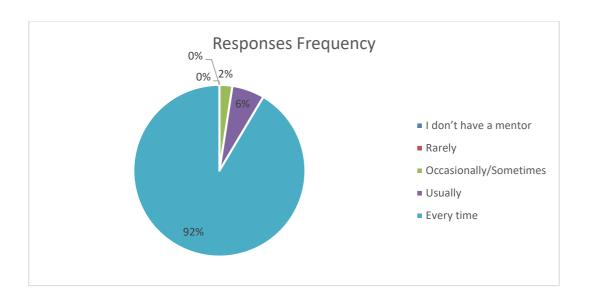
- 9. The institution provides multiple opportunities to learn and grow.
 - 4 Strongly agree
 - 3 Agree
 - 2 Neutral
 - 1 Disagree
 - 0- Strongly disagree



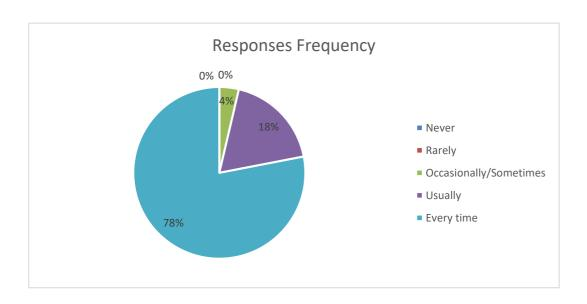
- 10. Teachers inform you about your expected competencies, course outcomes and programme outcomes.
 - 4 Every time
 - 3 Usually
 - 2-Occasionally/Sometimes
 - 1 Rarely
 - 0– Never



- 11. Your mentor does a necessary follow-up with an assigned task to you.
 - 4 Every time
 - 3 Usually
 - 2 Occasionally/Sometimes
 - 1 Rarely
 - 0 I don't have a mentor

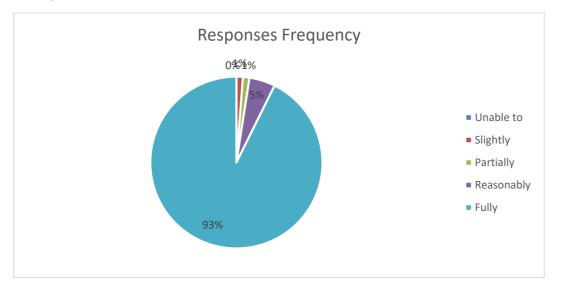


- 12. The teachers illustrate the concepts through examples and applications.
 - 4 -Every time
 - 3 Usually
 - 2-Occasionally/Sometimes
 - 1– Rarely
 - 0 Never

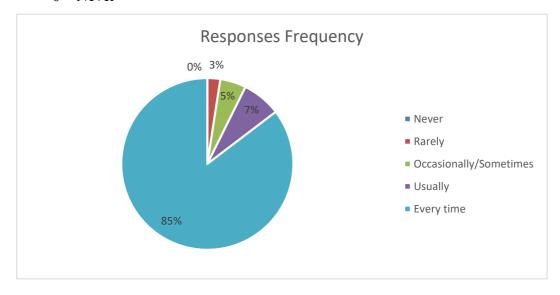


- 13. The teachers identify your strengths and encourage you with providing right level of challenges.
 - 4 Fully
 - 3 Reasonably

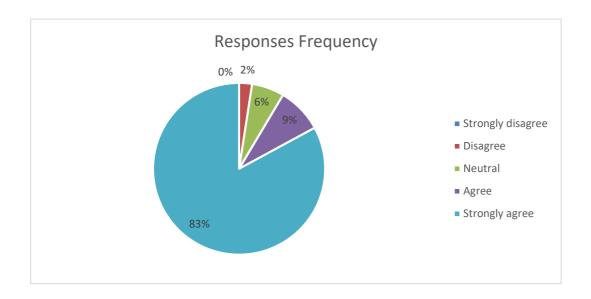
- 2 Partially
- 1 Slightly
- 0– Unable to



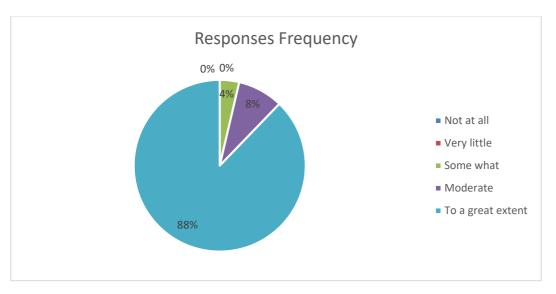
- 14. Teachers are able to identify your weaknesses and help you to overcome them.
 - 4 Every time
 - 3 Usually
 - 2 Occasionally/Sometimes
 - 1 Rarely
 - 0 Never



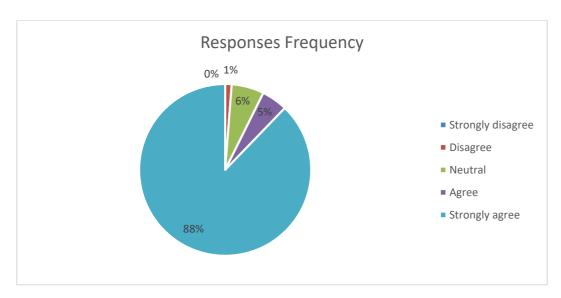
- 15. The institution makes effort to engage students in the monitoring, review and continuous quality improvement of the teaching learning process.
 - 4 Strongly agree
 - 3 Agree
 - 2 Neutral
 - 1 Disagree
 - 0 Strongly disagree



- 16. The institute/ teachers use student centric methods, such as experiential learning, participative learning and problem-solving methodologies for enhancing learning experiences.
 - 4 To a great extent
 - 3 Moderate
 - 2 Somewhat
 - 1 Very little
 - 0 Not at all

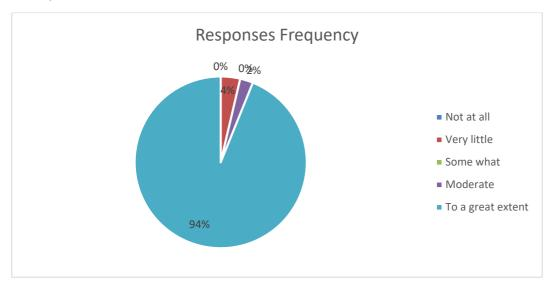


- 17. Teachers encourage you to participate in extracurricular activities.
 - 4 Strongly agree
 - 3 Agree
 - 2 Neutral
 - 1 Disagree
 - 0 Strongly disagree

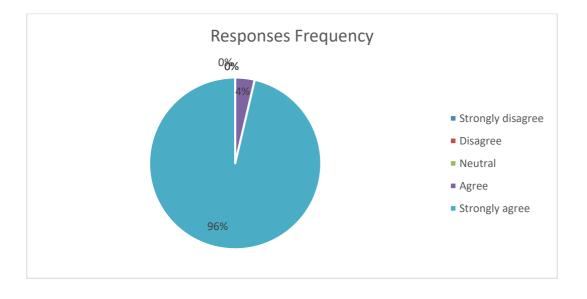


- 18. Efforts are made by the institute/ teachers to inculcate soft skills, life skills and employability skills to make you ready for the world of work.
 - 4 To a great extent
 - 3 Moderate
 - 2 Somewhat
 - 1 Very little

0 - Not at all



- 19. What percentage of teachers use ICT tools such as LCD projector, Multimedia, etc. while teaching?
 - 4 Above 90%
 - 3 70 89%
 - 2 50 69%
 - 1 30 49%
 - 0 Below 29%



- 20. The overall quality of teaching-learning process in your institute is very good.
 - 4 –Strongly agree
 - 3 Agree
 - 2 Neutral
 - 1 Disagree
 - 0 Strongly disagree

